

2013-2014 Annual Report

Department of State Civil Service

Shannon S. Templet, Director State Civil Service

> Byron Decoteau Jr. Deputy Director



Prepared by: Byron Decoteau Jr., Deputy Director Lindsay Ruiz de Chavez, Public Information Director

TABLE OF CONTENTS

4

LETTER FROM THE DIRECTOR

5

ABOUT US

6

SCS COMMISSION

7

DEPARTMENT GOALS

8

ORGANIZATIONAL STRUCTURE

KEY PERFORMANCE INDICATORS NOTABLE ACCOMPLISHMENTS NOTABLE ACTIVITIES IN NUMBERS

11

WORKFORCE DEMOGRAPHICS

STATEWIDE EMPLOYEE COUNT: CLASSIFIED VS. UNCLASSIFIED

STATEWIDE GENDER HEADCOUNT

STATEWIDE RACE HEADCOUNT

STATEWIDE GENERATION HEADCOUNT

STATWIDE EMPLOYEE HEADCOUNT BY EMPLOYEE GROUP

STATEWIDE EMPLOYEE HEADCOUNT BY AGENCY TYPE

15

DEPARTMENT HEADCOUNT

16

DEPARTMENT FULL TIME EQUIVALENTS

TABLE OF CONTENTS

17

CLASSIFIED SERVICE STATISTICS

CLASSIFIED EMPLOYEES BY OCCUPATIONAL GROUP

CLASSIFIED EMPLOYEES BY EEO-4 CATEGORY

SALARY DISTRUBUTION OF FULL TIME CLASSIFIED EMPLOYEES

LENGTH OF SERVICE – CLASSIFIED EMPLOYEES

19

WORKFORCE TRENDS

FTE EMPLOYMENT LEVELS AVERAGE ANNUAL PAY RATE

21

CLASSIFIED EMPLOYEE TURNOVER 22

FISCAL YEAR REPORTS

24

CONTACT US

LETTER FROM THE DIRECTOR

am pleased to present the Louisiana State Civil Service's Fiscal Year 2013-2014 Annual Report. This report includes a snapshot of Louisiana's state government workforce as of June 30, 2014. The goals and mission of State Civil Service are detailed in this report, along with a number of workforce demographics, trends and statistics. The state's workforce is made up of two groups of employees: classified and unclassified. Under the direction of the State Civil Service Commission, our Department has constitutional authority over classified employees. To learn more about classified vs. unclassified employees, readers should refer to Article X of the State's Constitution.

"

As I reflect upon Fiscal Year 2013-2014, I would be remiss if I neglected to recognize those state employees (both classified and unclassified) who have worked tirelessly to improve the lives of the citizens of Louisiana. Whether those services involve providing medical care, child protection, safe drinking water, or bridges and highways, state agencies cannot fulfill their missions without employing productive and diverse individuals.

As our leaders work toward providing services and attracting new businesses to Louisiana, they are driven by a diverse workforce that excels in leveraging their skills and strengths to make our state a better place. State employees are responsible for bringing to life the vision of Louisiana. I am proud to say that the State Civil Service Commission and the Department continued to work closely with state agencies to provide a fast, effective, low-cost human resources system that ensures quality results and accountability to the public interest. Please take a moment to review our annual report and visit our website at www.civilservice.la.gov to learn more about our department. To learn more about Louisiana State government visit www.louisiana.gov.

> Shannon S. Templet State Civil Service Director

ABOUT US

Our mission is to provide human resource services and programs that enable state government to attract, develop and retain a productive and diverse workforce that excels in delivering quality services to the citizens of Louisiana."

ouisiana State Civil Service is the central personnel agency for the state of Louisiana. Governed by the State Civil Service Commission, our goal is to help state agencies manage their human resources so that they may provide the most effective service to the citizens of Louisiana. In pursuit of this goal, we administer a comprehensive merit-based personnel management program. Our policies are founded upon the principles of equal pay for equal work, equal opportunity, ability based employment and promotion, and freedom from political influence. State Civil Service is established by Article X in the Louisiana State Constitution.

"

Our vision at State Civil Service is to be recognized by user agencies as a

- State Civil Service Mission

leader and partner in the management of human resources.

Our philosophy is that it is the responsibility of the Louisiana State Civil Service to provide the systems and services that will enable the agencies of Louisiana state government to make merit-based, quality decisions regarding the hiring, training and retaining of those skilled and capable individuals who are essential to providing cost effective, quality services to Louisiana's citizens. The Department shall provide services in an efficient and courteous manner and shall foster work practices that insure that classified employees work in an environment where excellence and productivity are encouraged and recognized.

SCS AGENCY VALUES

ACCOUNTABILITY	 SCS Employees are responsible for ensuring our own performance and work team results contribute to success and surpassing the performance goals of our agency and state.
COMMUNICATION	•We endeavor to provide complete, accurate, timely and up-to- date information to our clients, co-workers and other constituents.
CUSTOMER FOCUS	•We strive to understand and anticipate customer needs and constantly focus on delivering products and services of the highest quality in a timely manner.
INNOVATION	•We encourage the acquisition of new skills, thoughtful risk taking, openness and receptiveness to change.
RESPECT	•We value individual contributions, treat others with dignity and assume positive intent in everyone.
TEAMWORK	 We support each other, blend our diverse talents and backgrounds and willingly share information and resources.

SCS COMMISSION

The State Civil Service Commission is a seven-member body that has final authority over the administration of the State Civil Service system. The Commission serves as an impartial review board that enacts and adjudicates State Civil Service Rules to regulate state personnel activities, and hears appeals from classified state employees and agencies. Commission meetings and hearings are held monthly and are open to the public.

Six of the Commission members are appointed by the governor; the seventh is an employee representative elected by fellow state employees. Each member serves a six-year term. When choosing an appointed member, the Governor must select from a list of three people nominated by the president of one of the state's major private universities. Current members of the Commission are listed below.

To contact Commission members, call the Department of State Civil Service at (225)342-8272 or reach them via email at

civilservicecommission@la.gov.

For Fiscal Year 2013-2014, the Commission consisted of the following members:

Commissioner Name:	Nominated By:	Term Expires:	Congressional District:
David L. Duplantier, Chairman	Loyola University	12/10/2018	1 st
John McLure, Vice-Chairman	Louisiana College	12/10/2018	5 th
Curtis "Pete" Fremin	Employee Representative	05/01/2017	5 th
G. Lee Griffin	Tulane University	12/10/2016	6 th
D. Scott Hughes	Centenary College	12/10/2016	4 th
Ronald M. Carrere Jr.	Xavier University	12/10/2016	2 nd
Sidney J. Tobias Jr.	Dillard University	12/10/2014	3rd

DEPARTMENT GOALS

Provide effective Human Resources (HR) leadership driven by policies that effect transparent and accountable HR practices; resulting in employers having the key tools and skills needed to ensure that employees are empowered and equipped to accomplish the organization's desired outcomes and goals.

Provide a prompt, inexpensive system for resolving removal, discipline, rule violation, and discrimination cases that satisfies due process requirements.

Utilize technology to improve the productivity and effectiveness of State Civil Service and its user agencies.

Provide workforce development services and an objective evaluation of the human resource practices used by state agencies to manage their classified workforce. [Louisiana Constitution, Article X]

Administer the classification and compensation systems by developing and implementing flexible job evaluation and pay policies and practices that can be adapted to meet agencies' unique requirements.

Create and administer programs, rules, assistance procedures and training that promote, encourage, and enhance effectiveness, efficiency, and accountability in state agencies and their employees.

Provide processes and policies that enable state agency managers to fill vacant positions with highly qualified applicants in a timely fashion and in accordance with legal and professional standards.

ORGANIZATIONAL STRUCTURE

The Department of State Civil Service is comprised of the following major divisions.

Administration: Includes the Director's Office and management and finance. Provides fiscal, budgeting and personnel services for the Department, and through a shared services agreement, the division also performs these functions for two other state agencies, the Division of Administrative Law, the Ethics Administration and Municipal Fire and Police. In addition, personnel services are provided for the Board of Tax Appeals.

Accountability: Provides an objective evaluation of the human resource practices used by state agencies to manage the classified work force. It assesses the effectiveness of those practices and the overall adherence to merit principles and compliance with Civil Service Rules.

Appeals: Serves as the clerk of court for the State Civil Service Commission by receiving employee appeals of disciplinary actions or allegations of discrimination, scheduling hearings, issuing subpoenas and compiling the record if judicial review is sought. The Appeals Division staff attorneys also hear and decide cases for the Commission. **Compensation:** Maintains the classification system agencies use to allocate positions to appropriate job titles and conducts pay studies to maintain reasonably competitive pay levels and internal equity.

Employee Relations: Provides consultation to state employees, supervisors, managers, human resources professionals and state executives regarding Civil Service Rules, State and Federal Laws, and human resources policies and procedures.

Management Information Services: Provides information, document management, and reporting services to the Department, other state agencies, the legislature,

the media and the public.

Staffing: Provides agencies with recruiting, selection and workforce planning services and training, and manages the state's electronic vacancy posting and application system, "LA Careers."

Training & Workforce Development: Manages the statewide Comprehensive Public Training Program for all classified employees.

SCS KEY PERFORMANCE INDICATORS

Key Performance Indicator	Result
Number of repeat audit findings	0
Percentage of appeal cases offered a hearing or disposed of within 90 days	98%
Percentage of appeal decisions rendered in 60 days after submitted for decision	87%
Turnaround time in days for external Ad Hoc report requests	1 day
Turnaround time in days for internal request to Information Services Division	1 day
Number of Training courses offered at key locations throughout the state	330
Percentage of students who pass test conducted in training courses	100%
Number of HR Program Accountability Audits	70
Number of salary surveys conducted by the Compensation Division	85
Number of customized applicant selection procedures	17

SCS NOTABLE ACCOMPLISHMENTS

<u>Press Release 11-19-13</u>: Ronald M. Carrere Jr. appointed to the State Civil Service Commission

<u>Press Release 8-1-13</u>: National Association of State Personnel Executives Recognizes Louisiana Program for Innovation and Leadership in State Government

<u>General Circular 2013-029</u>: Change to Two-Year Grade Life for All Civil Service Test Grades

General Circular 2014-004: Debut of New SCS HR Handbook

General Circular 2014-007: Agency Workforce Profiles Released

SCS staff members are very active in various professional organizations such as International Public Management Association (IPMA-HR), National Association of Personnel Executives (NASPE), American Society for Training and Development, Greater Baton Rouge Society of Human Resources Association, National Compensation Association of State Governments and World at Work.

The Director of State Civil Service served as the Past-President of NASPE for 2013-14. NASPE is a non-profit organization; its purpose is to enhance communication and the exchange of information among state personnel executives.

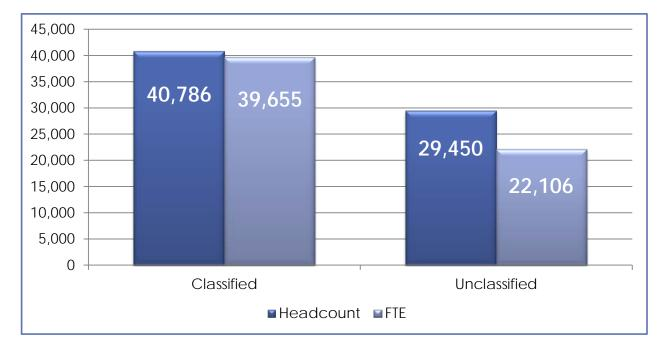
SCS NOTABLE ACTIVITIES IN NUMBERS

	1,631,537	homepage hits on <u>www.civilservice.la.gov</u>
Website	4,702	average number of web visitors per day
	977	classified job titles at the close of FY13-14
Pay Plan Information	728 (1.93%)	classified employees at pay range maximum at the close of FY13-14
	58 (.15%)	classified employees above pay range maximum at the close of FY13-14
Information Services Division	98%	percentage of overall systems availability
	217,710	subscriptions to job interest cards by job seekers
	442,205	job applications received statewide
	14,526	pre-employment tests administered
Staffing Division	7,770	classified vacancies announced by state agencies LA Careers site
	707	unclassified vacancies announced by state agencies LA Careers site
	76	affirmative action plans reviewed by SCS
	11,523	employee consultations
Employee Relations	54	agency meetings
	97	layoff avoidance plans approved
Division	19	layoff plans approved
	1,900	contracts reviewed
	1,920	hires and promotions audited in LA Careers Applicant System
Accountability Division	13	requests for investigations received from classified employees
	11	investigations opened
	69,226	students taught through on-line courses
Training Division	6,345	students taught through instructor-led courses
	17	agency specific courses taught by request
	35	agency pay policies approved
	21	job studies completed
Componention Division	196	requests for unclassified authority received
Compensation Division	3,350	non delegated classified positions allocated
	47	business re-organization plans processed
	135	desk audits of classified positions conducted
	175	appeals received (filed and remanded)
Appeals Division	132	hearings conducted

STATEWIDE EMPLOYEE COUNT: CLASSIFIED vs. UNCLASSIFIED

The chart below depicts the headcount and full-time equivalence (FTE) of classified employees vs. unclassified employees in Louisiana's state government workforce.

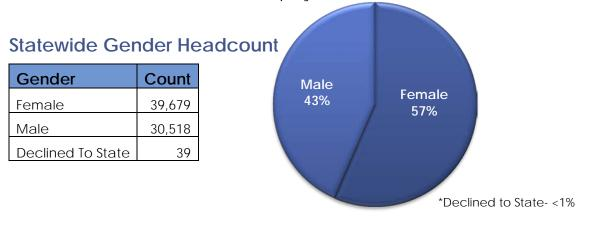
- A classified employee provides services to and for the State or any of its instrumentalities.
- Unclassified employees are specifically named in Article X of the Constitution and include, but are not limited to: elected officials, gubernatorial appointees, teaching and professional staff at universities, and members of the military.

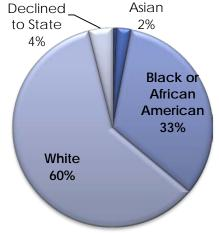


State Civil Service has governing authority over classified employees only.

Headcount:	Represents the actual number of employees.
FTE:	Represents the full time or part time assignment of employees. The FTE is .50 for
	an employee hired to work 20 hours per week. An agency with two employees
	(headcount) working each 20 hours per week = 1 FTE.

The following information reflects the demographics of the 70,236 employees of Louisiana state government at the end of Fiscal Year 2013-2014. Data includes both classified and unclassified employees.





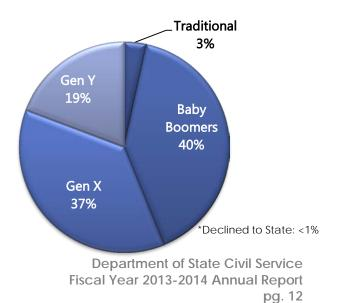
*Amer. Indian/Alaskan: <1% Multi Racial: <1% Native Hawaiian: <1%

Statewide Race Headcount

Race	Count
American Indian or Alaskan Native*	224
Multi-Racial*	256
Asian	1,596
Native Hawaiian*	47
Black or African American	23,228
White	42,182
Declined To State	2,703

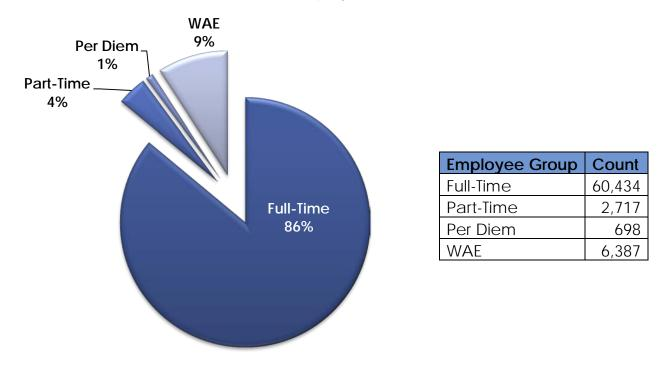
Statewide Generation Headcount

Generation	Count
Traditional Workers (born before 1946)	2,383
Baby Boomers (1946-1964)	28,399
Generation X (1965-1980)	25,930
Generation Y and on (born after 1980)	13,506
Declined To State	18



Statewide Employee Headcount by Employee Group

Includes Classified and Unclassified Employees



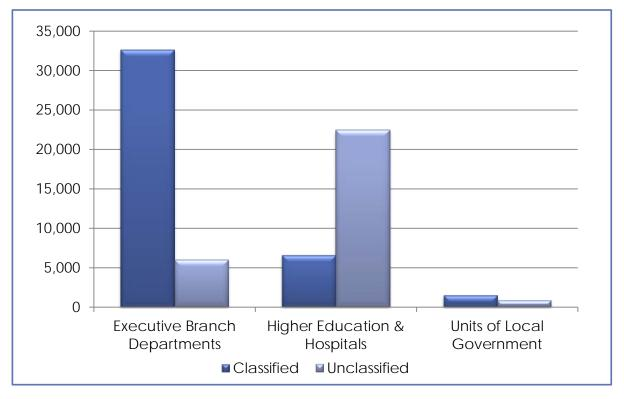
Employee group is determined by an employee's full time equivalency (FTE) percent. A full-time employee has a 100% FTE percent while a part-time employee will have less than 100% FTE on a regular basis. A Per Diem designation is assigned to an employee paid by a daily stipend. A WAE (While Actually Employed) designation is given when an employee's position involves duties considered seasonal, temporary or intermittent.

46...Average age of Classified Employee

46...Average age of Unclassified Employee

Statewide Employee Headcount by Agency Type

Includes Classified and Unclassified Employees



At the close of Fiscal Year 2013 -2014, Louisiana state government employed 70,236 employees. This workforce consisted of 40,786 classified employees and 29,450 unclassified employees. Employees are categorized by agency in which they are employed. The graph above and the chart below depict the number of employees by agency type: Executive Branch Departments, Higher Education ¹ and Hospitals ² and Units Local of Government³.

Agency Type	Classified Headcount	Unclassified Headcount
Executive Branch Departments	32,615	6,039
Higher Education & Hospitals	6,611	22,501
Units of Local Government	1,560	910

- Higher Education: includes Universities, Community Colleges, Technical Colleges, and Health Care Services.
- Health Care Services: includes Medical Centers and the Louisiana State University Health Services System.
- ^{3.} Units of Local Government: includes employees of local governments who are subject to State Civil Service Rules.

DEPARTMENT HEADCOUNTS

The following table represents the headcount (classified and unclassified) by Department at the close of FY13-14. Headcount is considered the number of actual employees.

Category	Department or Agency Type	Employees
Executive Branch	Department of Health & Hospitals	7,659
Executive Branch	Department of Public Safety & Corrections - Corrections Services	4,907
Executive Branch	Department of Transportation & Development	4,372
Executive Branch	Executive Department (including DOA, Gov's Office, Nat'l Guard, GOHSEP,OCPR,OGB,OFI, etc.	3,905
Executive Branch	Department of Children & Family Services	3,723
Executive Branch	Department of Public Safety & Corrections - Public Safety Services	2,533
Executive Branch	Department of Education	1,560
Executive Branch	Department of Culture, Recreation & Tourism	1,292
Executive Branch	Louisiana Workforce Commission	1,139
Executive Branch	Department of Wildlife & Fisheries	904
Executive Branch	Department of Public Safety & Corrections - Office of Juvenile Justice	880
Executive Branch	Department of Veterans' Affairs	892
Executive Branch	Department of Revenue	769
Executive Branch	Department of State (includes Registrars of Voters)	738
Executive Branch	Department of Environmental Quality	680
Executive Branch	Department of Agriculture	603
Executive Branch	Department of Justice	520
Executive Branch	Department of Natural Resources	360
Executive Branch	Retirement Systems(LASERS, Teachers, School Employees, State Police)	355
Executive Branch	Civil Service Agencies; SCS, Ethics, Division of Administrative Law, Municipal Fire & Police	282
Executive Branch	Department of Insurance	262
Executive Branch	Department of Economic Development	126
Executive Branch	Public Service Commission	89
Executive Branch	Department of Treasury	88
Executive Branch	Lieutenant Governor's Office	14
Executive Branch	Independent	2
Executive Branch	LA Housing Finance Agency	1
Higher Ed & Hospitals	Higher Education	28,522
Higher Ed & Hospitals	Health Care Services	590
Quasi-State Agencies	Housing Authorities	1,264
Quasi-State Agencies	Ports, Levee Boards	1,183
Quasi-State Agencies	Independents	11
Quasi-State Agencies	Louisiana Law Institute	11

DEPARTMENT FULL TIME EQUIVALENTS

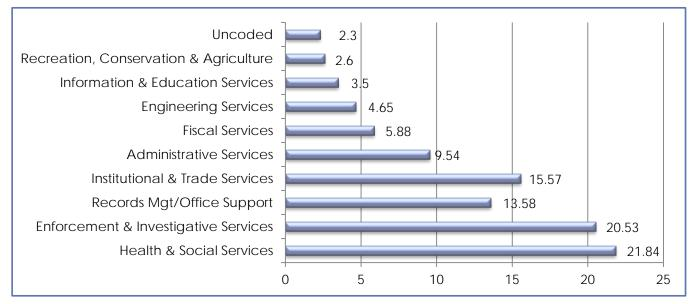
The following table represents the number of Full Time Equivalents (FTE) by Department (classified and unclassified) at the close of FY13-14.

Category	Department or Agency Type	FTE Value
Executive Branch	Department of Health & Hospitals	6,910.75
Executive Branch	Department of Public Safety & Corrections - Corrections Services	4,785.90
Executive Branch	Department of Transportation & Development	4,318.10
Executive Branch	Department of Children & Family Services	3,572.00
Executive Branch	Executive Department (including DOA, Gov's Office, Nat'l Guard, GOHSEP,OCPR,OGB,OFI, etc.	3,543.61
Executive Branch	Department of Public Safety & Corrections - Public Safety Services	2,372.50
Executive Branch	Department of Education	1,402.45
Executive Branch	Louisiana Workforce Commission	1,030.57
Executive Branch	Department of Public Safety & Corrections - Office of Juvenile Justice	848.00
Executive Branch	Department of Wildlife & Fisheries	844.37
Executive Branch	Department of Culture, Recreation & Tourism	814.13
Executive Branch	Department of Veterans' Affairs	796.00
Executive Branch	Department of Revenue	689.50
Executive Branch	Department of Environmental Quality	661.50
Executive Branch	Department of Agriculture	582.50
Executive Branch	Department of State (includes Registrars of Voters)	543.50
Executive Branch	Department of Justice	494.93
Executive Branch	Department of Natural Resources	342.00
Executive Branch	Retirement Systems(LASERS, Teachers, School Employees, State Police)	320.50
Executive Branch	Department of Insurance	250.50
Executive Branch	Civil Service Agencies; SCS, Ethics, Div. of Administrative Law, Municipal Fire & Police	206.50
Executive Branch	Department of Economic Development	117.00
Executive Branch	Public Service Commission	87.50
Executive Branch	Department of Treasury	55.30
Executive Branch	Lieutenant Governor's Office	12.77
Executive Branch	Independent	2.00
Executive Branch	LA Housing Finance Agency	0
Higher Ed & Hospitals	Higher Education	23,864.81
Higher Ed & Hospitals	Health Care Services	542.85
Quasi-State Agencies	Ports, Levee Boards	956.01
Quasi-State Agencies	Housing Authorities	783.10
Quasi-State Agencies	Independents	6.00
Quasi-State Agencies	Louisiana Law Institute	3.66

CLASSIFIED SERVICE STATISTICS

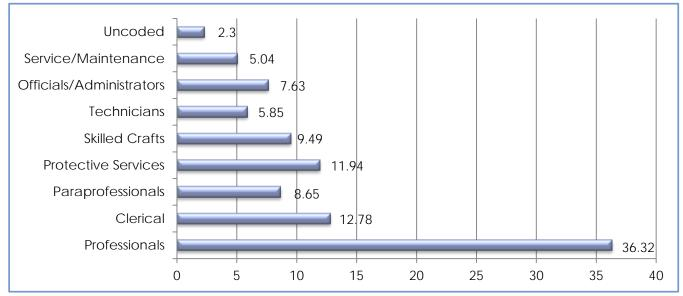
Classified Employees by Occupational Group

The graph below depicts the occupational groups of classified state employees as of the close of FY13-14.



Classified Employees by EEO-4 Category

Under Public Law 88-352, Title VII of the Civil Rights Act of 1964, as amended by the Equal Employment Opportunity Act of 1972, all State and local governments that have 15 or more employees are required to keep records and to make such reports to the Equal Employment Opportunity Commission as are specified in the regulations of the Commission. The graph below depicts the state's classified workforce by EEO-4 category at the close of FY13-14.

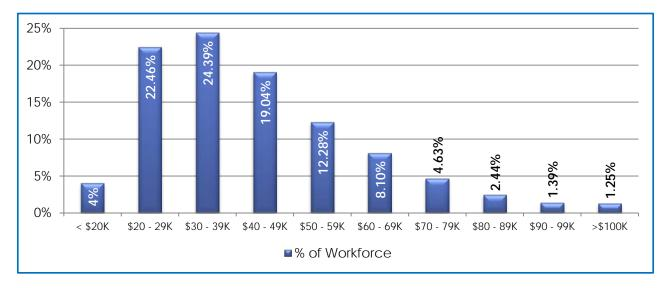


Department of State Civil Service Fiscal Year 2013-2014 Annual Report pg. 17

CLASSIFIED SERVICE STATISTICS

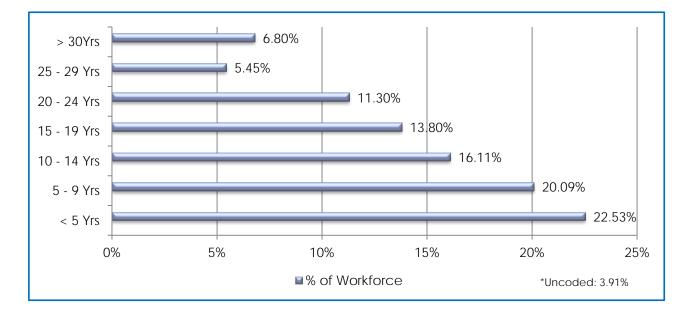
Salary Distribution of Full-Time Classified Employees

The graph below represents the salary distribution of classified state employees. As depicted in the chart, the majority of the classified workforce (51%) has an annual salary of less than \$40,000.



Length of Service - Classified Employees

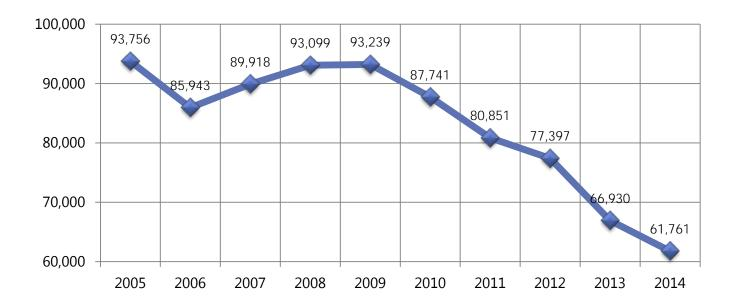
The data represented below indicates that at the close of FY13-14, 43% of classified employees had less than ten years of state service. Career service employees with more than twenty years of service comprised of approximately 24% of the workforce.



WORKFORCE TRENDS

FTE Employment Levels

The chart below depicts employment levels in Louisiana state government from Fiscal Year 2005 to Fiscal Year 2014. It represents the total Full-Time Equivalents for both classified and unclassified.



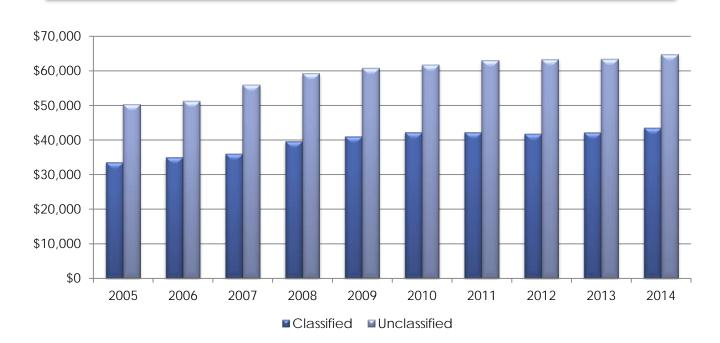
FY13-14: 61,761 Full Time Equivalents

	Trend of State Employment Levels 2005 - 2014								
(Total Full-Time Equivalents - Classified & Unclassified)									
2005	2006	2007	2008	2009	2010	2011	2012	2013	2014
93,756	85,943	89,918	93,099	93,239	87,741	80,851	77,397	66,930	61,761

WORKFORCE TRENDS

Average Annual Pay Rate

The chart below depicts the average annual pay rate of for full-time classified employees compared to full-time unclassified employees. Note: The annual rates of pay do not include rates of pay for State Police.



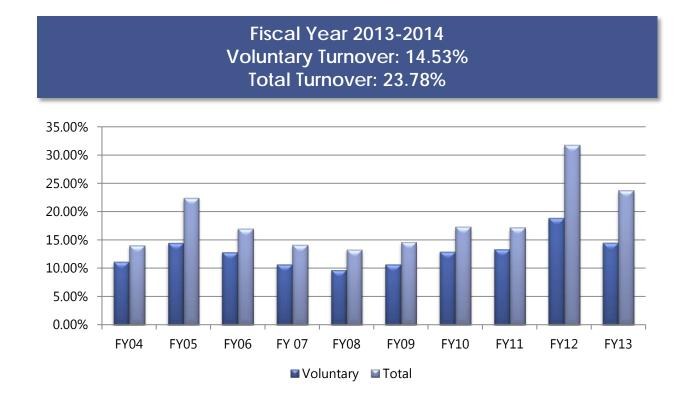
Fiscal Year 2013-2014 CLASSIFIED: \$43,525 vs. UNCLASSIFIED: \$64,784

Trend of Average Annual Pay Rates for Full-Time Employees										
(does not include State Police)										
2005 2006 2007 2008 2009 2010 2011 2012 2013 2014									2014	
Classified	\$33,540	\$34,961	\$36,104	\$39,619	\$40,988	\$42,187	\$42,208	\$41,864	\$42,140	\$43,525
Unclassified	\$50,323	\$51,219	\$55,933	\$59,246	\$60,854	\$61,861	\$63,130	\$63,337	\$63,426	\$64,784

CLASSIFIED EMPLOYEE TURNOVER

The data presented in the graph below is based on an analysis of the number of classified employees serving in non-temporary positions who separated from state service during each fiscal year presented. This data does not reflect the following: separations of unclassified employees, separations of temporary classified employees and transfers from one state agency to another.

The data represents Voluntary Turnover, (separation from state service due to resignation, retirement or death) and Total Turnover (Voluntary Turnover plus Involuntary Turnover). Involuntary Turnover represents separation from state service through dismissal, layoff, separation during probationary period, or non-disciplinary removals.



Trend of Turnover Rates for Classified Employees										
	FY 04-05	FY 05-06	FY 06-07	FY 07-08	FY 08-09	FY 09-10	FY 10-11	FY 11-12	FY 12-13	FY 13-14
Voluntary	11.12%	14.45%	12.80%	10.59%	9.59%	10.62%	12.94%	13.35%	18.89%	14.53%
Total	13.98%	22.40%	16.99%	14.10%	13.28%	14.56%	17.33%	17.17%	31.80%	23.78%

NOTE: The privatization of state hospitals and the corresponding layoffs during Fiscal Year 12-13 and Fiscal Year 13-14, in conjunction with a large number of retirements, contributed to the increase in statewide turnover.

FISCAL YEAR REPORTS

The following reports are available upon request. Please contact the Public Information Office at the State Civil Service at (225)342-8274 for more information.

Report on State Employment

This report is compiled by using information collected and maintained pursuant to La. R.S. 42:289 and La. R.S. 42:290. Data is collected by the Department of State Civil Service on a weekly basis and reflects actual data reported by state agencies. This report can be accessed on the Department's website at: <u>http://www.civilservice.louisiana.gov/Publications/WeeklyReport.aspx</u>

Female Workforce in State Government

This report was prepared in response to House Concurrent Resolution Number 174, as adopted by the 2012 Regular Session of the Legislature. It contains data on the female workforce in Civil Service Agencies. This included females in the Departments of State Civil Service, Division of Administrative Law, Ethics Commission, Municipal Fire and Police, and the State Police Commission. This report reflected data as of June 30, 2013. <u>Copies of this report are available by request.</u>

Report on Spanish Speaking Persons

This report was prepared in response to House Concurrent Resolution Number 110 of the 2010 Regular Session of the Legislature. On an annual basis the report provides information regarding delivery of services to Spanish speaking persons with limited English proficiency. <u>Copies of this report are available upon request</u>.

Workforce Utilization Report:

This report is prepared in compliance with House Concurrent Resolution Number 10 of the 1980 Regular Session of the Louisiana Legislature. It contains data on the employment of women and minorities in state government. <u>Copies of this report are available by request.</u>

FY2013-2014 Annual Turnover Report

Prepared for the State Civil Service Commission, this report contains data classified employee turnover. This report can be accessed on the State Civil Service website at:

http://www.civilservice.louisiana.gov/files/publications/annual_reports/2013-2014%20Annual%20Turnover%20Report.pdf

FY2013-2014 Report on Turnover Rates:

Prepared for the Joint Legislative Committee on the Budget, this report is compiled in accordance with La. R.S. 42:1601. The report outlines the turnover and turnover rate for each agency and the costs associated with the turnover, the five job classifications with the highest turnover rate and the five agencies and job classifications for which cost of turnover is the highest. This report can be accessed on the State Civil Service website at:

http://www.civilservice.louisiana.gov/files/publications/annual_reports/2013-2014%20Act%20879%20Turnover%20Rate%20Report.pdf

FY2013-2014 Annual Payments Report:

Prepared for the State Civil Service Commission, this report outlines payments by state agencies made under Civil Service Rules for Rewards and Recognition, Optional Pay, Attainment of Advance Degree and Gainsharing & Exceptional Performance Activity. <u>Copies of this report are available by request.</u>

Report on State Employee Layoffs:

Prepared monthly for the Louisiana State Legislature, this report outlines the number of positions targeted for abolishment and the number of employees actually laid off from state service. <u>Copies of this report are available upon request</u>.

CONTACT US

For more information regarding the contents of this report, please contact:

Byron P. Decoteau Jr., PHR State Civil Service Deputy Director 225.342.8272 byron.decoteau@la.gov

OR

Lindsay Ruiz de Chavez State Civil Service Public Information Director 225.342.8272 Lindsay.Ruiz@La.Gov

To find out more about the Department of State Civil Service, visit our website: <u>www.civilservice.la.gov</u>

To subscribe to our quarterly newsletter, *The Bridge*, visit: <u>http://www.civilservice.louisiana.gov/Publications/Bridge.aspx</u>

This public document was published at a total cost of \$11.25. Fifteen (15) copies of this public document were published in this 1st printing at a cost of \$.75 each. The total cost of all printings of this document including reprints is \$11.25. This document was published by the Department of State Civil Service to keep agencies, employees and other persons informed about the personnel program under authority of Article X of the Louisiana Constitution. This material was printed in accordance with standards for printing by State Agencies pursuant to La. R.S. 43:31.